JESEL INS-42000 JESEL VALVETRAIN INNOVATION

INSTRUCTIONS FOR THE KDD-42000 STANDARD CAM HEIGHT BIG-BLOCK CHEVY DISTRIBUTOR DRIVE SYSTEM

NOTE: A CRANK TRIGGER IGNITION SYSTEM IS NEEDED WHEN USING THIS SYSTEM.



JESEL'S DISTRIBUTOR DRIVE KIT FOR THE BIGBLOCK CHEVY (KDD-42000) WILL ELIMINATE
INACCURATE IGNITION TIMING SETTINGS DUE TO
CAMSHAFT TORSIONAL TWISTING ON HIGH RPM
ENGINES WITH EXCESSIVE SPRING PRESSURES AND
WILL PROVIDE A MUCH COOLER LOCATION FOR THE
DISTRIBUTOR. INTAKE MANIFOLD CHANGES WILL BE
MUCH EASIER AS WELL THANKS TO THE DISTRIBUTOR
NOT BEING ROUTED THROUGH THE REAR PORTION OF
THE INTAKE MANIFOLD. THE JESEL DISTRIBUTOR DRIVE
KIT INSTALLS IN ADDITION TO THE BELT DRIVE KIT WITH
NO CUSTOM MACHINING NECESSARY: IT IS A DIRECT BOLT
ON. JESEL ALSO OFFERS A FULL LINE OF SHAFT-MOUNT
ROCKER ARMS AND SOLID-ROLLER LIFTERS AS WELL AS
CUSTOM ORDERS FOR ALL POPULAR APPLICATIONS.




STEP 1: WHEN INSTALLING THE JESEL DISTRIBUTOR DRIVE ON AN ENGINE ALREADY EQUIPPED WITH A JESEL BELT DRIVE SYSTEM, BEGIN BY REMOVING THE TOP FOUR COVER BOLTS FROM THE BLOCK. WITH THE COVER BOLTS REMOVED, LOOSEN AND REMOVE THE CENTER LH THREAD CAM BOLT AND REMOVE THE CAMSHAFT ADAPTER WASHER FROM THE FRONT OF THE ENGINE. THERE IS AN INSTRUCTION SHEET INCLUDED WITH ALL JESEL BELT DRIVE SYSTEMS IF YOU ARE INSTALLING BOTH KITS AT THE SAME TIME.




CAM BOLT IS LH THREAD


STEP 2: INSTALL THE LOWER DRIVE GEAR
ON THE FLAT CAMSHAFT ADAPTER WASHER
WITH THE NEW, LONGER BOLT SUPPLIED IN
THE DISTRIBUTOR DRIVE KIT AND MAKE SURE
THE SLEEVE PORTION OF THE PULLEY ENGAGES
FIRMLY INTO THE MACHINED COUNTER BORE OF
THE CAM ADAPTER WASHER. WITH THE LH THREAD
BOLT INSTALLED, TORQUE IT TO 70 LBS-FT.



STEP 3: INSTALL THE JESEL DISTRIBUTOR DRIVE HOUSING ASSEMBLY (WHICH COMES ASSEMBLED FROM JESEL) WITH ONE BOLT ONLY AND LEAVE IT SLIGHTLY LOOSE. THIS WILL ENABLE YOU TO EASILY PLACE THE BELT OVER THE LOWER DRIVE GEAR. WITH THE BELT ENGAGED ON THE DRIVE GEAR TEETH, INSTALL THE REMAINING THREE ALLEN-HEAD BRACKET BOLTS AND TORQUE THEM TO 12 LBS-FT.




STEP 4: WITH THE FOUR ALLEN BOLTS TORQUED TO SPEC, YOU CAN INSTALL THE DISTRIBUTOR ROTOR. MAKE SURE THE ROTOR IS ALIGNED WITH THE NUMBER ONE SPARK PLUG TERMINAL AFTER THE NUMBER ONE CYLINDER IS AT TDC ON THE COMPRESSION STROKE. FROM THERE, THE TIMING CAN BE PHASED IN BY LOOSENING THE THREE BRACKET TO HOUSING BOLTS AND ROTATING THE DISTRIBUTOR HOUSING.



BECAUSE THE **JESEL** DISTRIBUTOR DRIVE KIT DOES NOT USE A PICK UP ASSEMBLY FOR THE IGNITION SYSTEM, A **CRANK TRIGGER** SETUP MUST BE USED WITH THE KIT. THE TIMING ADJUSTMENTS WILL NOW BE SET BY SLIDING THE CRANK TRIGGER BRACKET UP OR DOWN AS OPPOSED TO TURNING THE DISTRIBUTOR CLOCKWISE OR COUNTER-CLOCKWISE.



1985 CEDAR BRIDGE AVE. LAKEWOOD, NJ 08701 732/901-1800, FAX 732/901-6777 WWW.jesel.com



STEP 5: WITH THE INSTALLATION NEARING COMPLETION, YOU CAN INSTALL THE DISTRIBUTOR CAP AFTER THE ROTOR HAS BEEN PROPERLY PHASED. WITH THE CAP ON AND TIGHTENED DOWN, YOU CAN INSTALL THE EIGHT SPARK PLUG WIRES AND SET THE IGNITION TIMING TO SPEC BY MAKING MINOR ADJUSTMENTS AT THE CRANK TRIGGER PICKUP BRACKET BY THE HARMONIC BALANCER.

ROTOR PHASING ADJUSTMENT:

THE ROTOR CAN BE PHASED TO THE LUG IN THE DISTRIBUTOR CAP BY LOOSENING THE THREE BRACKET TO HOUSING MOUNTING BOLTS AND ROTATING THE DISTRIBUTOR HOUSING.

REPLACEMENT PARTS:

HSG-43600 - STANDARD CAM HOUSING ASSY.

BEL-41110 - (513 M3) DRIVE BELT

BRG-30700 - DISTRIBUTOR BEARINGS

BKT-41910 - BIG-BLOCK CHEVY BRACKET

BLT-41740 - PLATE TO HOUSING BOLTS

WSH-39700 - 1/4" STAINLESS FLAT WASHERS

ADP-40176 - MALLORY CAP ADAPTER

BLT-41745 - ADAPTER TO HOUSING BOLTS

RTR-47610 - MALLORY ROTOR

CAP-42160 - MALLORY CAP

BLT-41760 - 1/4 X 1" MOUNTING BOLTS

PLY-45760 - LOWER PULLEY WITH BUSHING

BLT-41700 - LOWER PULLEY BOLT

WSH-49780 - LOWER PULLEY WASHER

DCL-12750 - JESEL DECALS

THESE INSTRUCTION SHEETS ARE INTENDED AS REPRESENTATIONS ONLY. JESEL IS IN NO EVENT LIABLE FOR CONSEQUENTIAL DAMAGE, INSTALLATION COST OR OTHER COST OF ANY NATURE. NO REPRESENTATIVE IS AUTHORIZED TO ASSUME FOR JESEL ANY OTHER LIABILITY IN CONNECTION WITH ANY JESEL PRODUCT. NOT RESPONSIBLE FOR TYPOGRAPHICAL ERRORS.